

Dynamic Engineers Inc.

Website: www.DynamicEngineers.com Email: Inquiry@DynamicEngineers.com PLL1515BQ-FS-1800MHz-1880MHz-A 1800-1880MHz SMD Phase Locked Loop (PLL) Synthesizer

Features and Benefits

Frequency Range: 1800-1880MHz

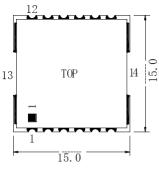
Supply Voltage: 5.0V Current: 50mA Max. 3 wire serial Fractional PLL Output power: +5.0dBm Max. Phase noise: -92dBc/Hz@10KHz Operating temperature: -40°C--+85°C

Size: 15.0x15.0x3.7mm Package type: SMD

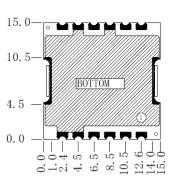
Typical Applications

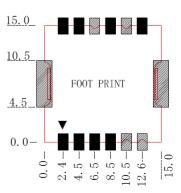
SATCOM radio link Point-to-Point radio Receiver MMDS Test Equipment WiMAX Radar

Mechanical Drawing & Pin Connections









Drawing No:

MD240065-1

Pin Connections:

Pin	Function			
1	CLK			
2	DATA			
3	LE			
4	Ref. IN			
5&6	GND			
7	VCC(VCO)			
8	GND			
9	RF Out			
10	GND			
11	Lock Detect			
12	Vcp(PLL)			
13&14	GND			

Unit in mm

1mm = 0.0394 inches



Dynamic Engineers Inc.

Website: www.DynamicEngineers.com Email: Inquiry@DynamicEngineers.com PLL1515BQ-FS-1800MHz-1880MHz-A 1800-1880MHz SMD Phase Locked Loop (PLL) Synthesizer

Specifications

Parameter		Units	Min.	Typical	Max.
Operating Frequency Range		MHz	1800		1880
Output Power		dBm	+1.0	+3.0	+5.0
Step Size		KHz		100	
Settling Time		msec		0.88	
Output Impedance		Ω		50	
Phase Noise	@1kHz offset	dBc / Hz		-88	-83
Phase Noise	@10kHz offset	dBc / Hz		-92	-87
Phase Noise	@100kHz offset	dBc / Hz		-118	-113
Phase Noise	@1MHz offset	dBc / Hz		-138	-133
2nd Harmonic Suppression		dBc		-25	-20
Sideband Spurious Suppression		dBc			-65
Reference (input frequency)		MHz	10		250
Reference (input level)		dBm	-5		+5
VCO Power Supply (Vcc) Voltage		Vdc		5.0	
VCO Power Supply (Vcc) Current		mA		40	50
PLL Power Supply (Vcp) Voltage		Vdc		5.0	
PLL Power Supply (Vcp) Current		mA		10	15
Operating Temperature Range		°C	-40		+85