

Dynamic Engineers Inc.

2550 Gray Falls Dr., Suite#128, Houston, TX, 77077 USA TEL: 1-281-870-8822 EMAIL: Sales@DynamicEng.com **D@@/)** % 6 E!GG!, * (A < n!, , &A < n!5 864-882MHz SMD PLL Synthesizer

Features and Benefits

Frequency Range:864-882MHz

Supply Voltage:5.0V Current: 30mA Max.

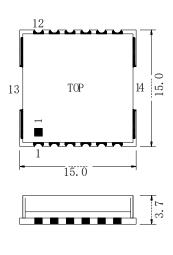
3 wire serial Fractional PLL Output power: +5.0dBm Max. Phase noise: -109dBc/Hz@10KHz Operating temperature: -40°C--+85°C

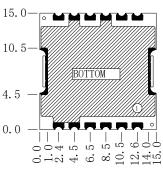
Size:15x15x3.7mm Package type: SMD

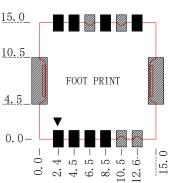
Typical Applications

SATCOM radio link Receiver Test Equipment Radar Point-to-Point radio MMDS WiMAX

Mechanical Drawing & Pin Connections







Drawing No:

MD2400*)-1

Pin Connections:

Pin	Function			
1	CLK			
2	DATA			
3	LE			
4	Ref. IN			
5&6	GND			
7	VCC(VCO)			
8	GND			
9	RF Out			
10	GND			
11	Lock Detect			
12	Vcp(PLL)			
13&14	R14 GND			

Unit in mm

1mm = 0.0394 inches



Dynamic Engineers Inc.

2550 Gray Falls Dr., Suite#128, Houston, TX, 77077 USA TEL: 1-281-870-8822 EMAIL: Sales@DynamicEng.com

D@@/) %) 6 **E!GG!**, * (**A < n!**, , **&A < n!5** 864-882MHz SMD PLL Synthesizer

Specifications

Parameter		Units	Min.	Typical	Max.
Operating Frequency Range		MHz	864		882
Output Power		dBm	+1.0	+3.0	+5.0
Step Size		KHz		25	
Settling Time		msec		10	30
Output Impedance		Ω		50	
Phase Noise	@1kHz offset	dBc / Hz		-85	-80
Phase Noise	@10kHz offset	dBc / Hz		-109	-104
Phase Noise	@100kHz offset	dBc / Hz		-131	-126
Phase Noise	@1MHz offset	dBc / Hz		-149	-144
2nd Harmonic Suppression		dBc		-11	
Sideband Spurious Suppression		dBc			-80
Reference (input frequency)		MHz	5		100
Reference (input level)		dBm	-5		+5
VCO Power Supply (Vcc) Voltage		Vdc		5	
VCO Power Supply (Vcc) Current		mA		20	30
PLL Power Supply (Vcp) Voltage		Vdc		5	
PLL Power Supply (Vcp) Current		mA		5	10
Operating Temperature Range		°C	-40		+85