

Dynamic Engineers Inc.

Website: www.DynamicEngineers.com Email: Inquiry@DynamicEngineers.com PLL1919BQ-LN1-2251.5MHz-2278.5MHz-A 2251.5-2278.5MHz SMD Phase Locked Loop (PLL) Synthesizer

Features and Benefits

Frequency Range: 2251.5-2278.5MHz

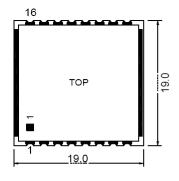
Supply Voltage: 5.0V Current: 35mA Max. 3 wire serial Fractional PLL Output power: +4.0dBm Max. Phase noise: -110dBc/Hz@10KHz Operating temperature: -40°C--+85°C

Size: 19.0x19.0x6mm Package type: SMD

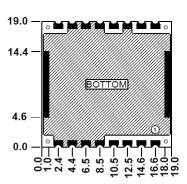
Typical Applications

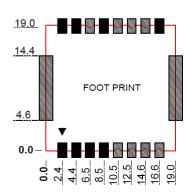
SATCOM radio link Point-to-Point radio Receiver MMDS Test Equipment WiMAX Radar

Mechanical Drawing & Pin Connections









Drawing No:

MD240074-1

Pin Connections:

Pin	Function			
1	CLK			
2	DATA			
3	LE			
4	Ref. IN			
5-8	GND			
6	VCC(VCO)			
10-12	GND			
13	RF Out			
14	GND			
15	Vcp(PLL)			
16	Lock Detect			
17&18	.18 GND			

Unit in mm

1mm = 0.0394 inches



Dynamic Engineers Inc.

Website: <u>www.DynamicEngineers.com</u> Email: <u>Inquiry@DynamicEngineers.com</u> PLL1919BQ-LN1-2251.5MHz-2278.5MHz-A 2251.5-2278.5MHz SMD Phase Locked Loop (PLL) Synthesizer

Specifications

Parameter Parameter		Units	Min.	Typical	Max.
Operating Frequency Range		MHz	2251.50		2278.50
Output Power		dBm	0.0	+2.0	+4.0
Step Size		KHz		125	
Settling Time		msec		10	30
Output Impedance		Ω		50	
Phase Noise	@1kHz offset	dBc / Hz		-82	-77
Phase Noise	@10kHz offset	dBc / Hz		-110	-105
Phase Noise	@100kHz offset	dBc / Hz		-132	-127
Phase Noise	@1MHz offset	dBc / Hz		-152	-147
2nd Harmonic Suppression		dBc		-21	-15
Sideband Spurious Suppression		dBc			-80
Reference (input frequency)		MHz	5		100
Reference (input level)		dBm	-5		+5
VCO Power Supply (Vcc) Voltage		Vdc		5	
VCO Power Supply (Vcc) Current		mA		29	35
PLL Power Supply (Vcp) Voltage		Vdc		5	
PLL Power Supply (Vcp) Current		mA		5	10
Operating Temperature Range		°C	-40		+85