

Dynamic Engineers Inc.

Website: www.DynamicEngineers.com Email: lnguiry@DynamicEngineers.com PLL1919BQ-LN2-1950MHz-2010MHz-A 1950-2010MHz SMD Phase Locked Loop (PLL) Synthesizer

Features and Benefits

Frequency Range: 1950-2010MHz

Supply Voltage: 5.0V Current: 40mA Max. 3 wire serial Fractional PLL Output power: +2.0dRm Ma

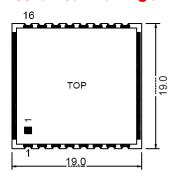
Output power: +2.0dBm Max. Phase noise: -98dBc/Hz@10KHz Operating temperature: -40°C--+85°C

Size: 19.0x19.0x6mm Package type: SMD

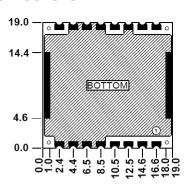
Typical Applications

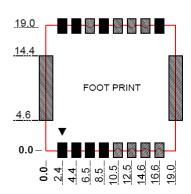
SATCOM radio link Point-to-Point radio Receiver MMDS Test Equipment WiMAX Radar

Mechanical Drawing & Pin Connections









Drawing No:

MD240074-1

Pin Connections:

Pin	Function			
1	CLK			
2	DATA			
3	LE			
4	Ref. IN			
5-8	GND			
6	VCC(VCO)			
10-12	GND			
13	RF Out			
14	GND			
15	Vcp(PLL)			
16	Lock Detect			
17&18	8 GND			

Unit in mm

1mm = 0.0394 inches



Dynamic Engineers Inc.

Website: <u>www.DynamicEngineers.com</u> Email: <u>Inquiry@DynamicEngineers.com</u> PLL1919BQ-LN2-1950MHz-2010MHz-A 1950-2010MHz SMD Phase Locked Loop (PLL) Synthesizer

Specifications

Parameter		Units	Min.	Typical	Max.
Operating Frequency Range		MHz	1950		2010
Output Power		dBm	-2.0	0.0	+2.0
Step Size		KHz		125	
Settling Time		msec		10	30
Output Impedance		Ω		50	
Phase Noise	@1kHz offset	dBc / Hz		-90	-85
Phase Noise	@10kHz offset	dBc / Hz		-98	-93
Phase Noise	@100kHz offset	dBc / Hz		-119	-114
Phase Noise	@1MHz offset	dBc / Hz		-139	-134
2nd Harmonic Suppression		dBc		-26	-20
Sideband Spurious Suppression		dBc			-80
Reference (input frequency)		MHz	10		250
Reference (input level)		dBm	-5		+5
VCO Power Supply (Vcc) Voltage		Vdc		5	
VCO Power Supply (Vcc) Current		mA		29	40
PLL Power Supply (Vcp) Voltage		Vdc		5	
PLL Power Supply (Vcp) Current		mA		10	15
Operating Temperature Range		°C	-40		+85