

Dynamic Engineers Inc.

Website: www.DynamicEngineers.com Email: Inquiry@DynamicEngineers.com

VCXO2520BM-LJ_CML-121

Low Jitter VCXO_Voltage Controlled Crystal Oscillator

Features and Benefits

Frequency range: 15-2100MHz

Output: CML

Supply voltage: 2.5V Current: 80mA Max.

Frequency stability vs. temperature: ±25PPM Operating temperature: -10°C to +60°C

Size: 2.5x2x1mm Package type: SMD



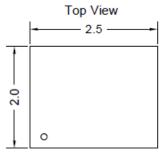
Typical Applications

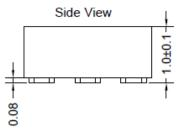
Defense Systems
Mobile Radar Station
Gigabit Ethernet, SONET/SDH
Server & Storage, Data Center
SD/HD Video, FPGA Clock Generation

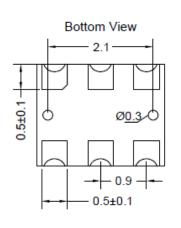
Mechanical Drawing & Pin Connections

Drawing No:

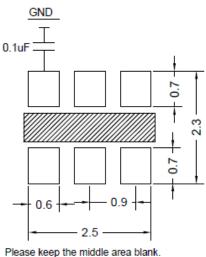
MD240070-1







PIN	Function					
#1	Control Voltage					
#2	OE					
#3	GND					
#4	OUTPUT					
#5	OUTPUT_N					
#6	Supply Voltage					



To ensure optimal oscillator performance, place a by-pass capacitor of 0.1µF as close to the part as possible between Vcc and GND pads

Unit in mm 1mm = 0.0394 inches



Dynamic Engineers Inc.

Website: www.DynamicEngineers.com Email: Inquiry@DynamicEngineers.com

VCXO2520BM-LJ_CML-121

Low Jitter VCXO_Voltage Controlled Crystal Oscillator

Specifications

Oscillator		o	Value			Unit	Note
Specification	Sym	Condition	Min.	Тур.	Max.		
Operational Frequency	f ₀		15		2100	MHz	
RF Output							
Output Waveform				CML			
Output Level		Output high	Vcc-0.085		Vcc	V	
		Output low	Vcc-0.6		Vcc-0.32	V	
Duty Cycle			45		55	%	
Rise & Fall Time					0.35	ns	
Startup Time					8	ms	
Tri-State		Enable	0.7 V _{cc}			V	
(Input to Pin2)		Disable			0.3 V _{cc}	V	
Power Supply							
Voltage	Vcc	±10%		2.5		V	
Supply Current		V _∞ =2.5V			80	mA	
Stand by Current		V _∞ =2.5V			80	mA	
Control Voltage							
Control Voltage	Vc	V _{cc} =2.5V	0.25	1.25	2.25	V	
Pulling Range			±50		±250	ppm	
Linearity					±10	%	
Modulation Bandwidth			5		20	KHz	
Vc Input Impedance			5			Mohm	
Frequency Stability							
Versus Temperature					±25	ppm	
Dhara Naisa		1KHz		-107			
Phase Noise At V _{cc} =3.3V, 805.664MHz Frequency		10KHz		-117		dBc/Hz	
		100KHz		-125			
		1MHz		-135			
RMS Phase Jitter		Integrated 12KHz-20MHz	150		300	fs	
Period Jitter					50	ps	
Environmental Conditio	ns						
Operating temperature ra	nge	-10°C to +60°C					