

Dynamic Engineers Inc.

Website: www.DynamicEngineers.com Email: Inquiry@DynamicEngineers.com

VCXO2520BM-LJ_CML-133

Low Jitter VCXO_Voltage Controlled Crystal Oscillator

Features and Benefits

Frequency range: 15-2100MHz

Output: CML

Supply voltage: 1.8V Current: 70mA Max.

Frequency stability vs. temperature: ±50PPM Operating temperature: -10°C to +60°C

Size: 2.5x2x1mm Package type: SMD



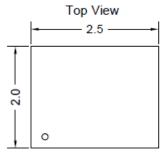
Typical Applications

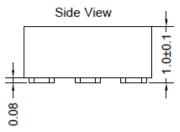
Defense Systems
Mobile Radar Station
Gigabit Ethernet, SONET/SDH
Server & Storage, Data Center
SD/HD Video, FPGA Clock Generation

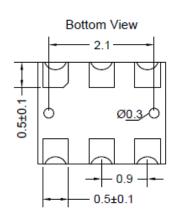
Mechanical Drawing & Pin Connections

Drawing No:

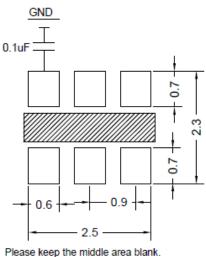
MD240070-1







| PIN | Function | | | | |
|-----|-----------------|---|--|--|--|
| #1 | Control Voltage | | | | |
| #2 | OE | | | | |
| #3 | GND | | | | |
| #4 | OUTPUT | | | | |
| #5 | OUTPUT_N | ı | | | |
| #6 | Supply Voltage | | | | |



To ensure optimal oscillator performance, place a by-pass capacitor of 0.1µF as close to the part as possible between Vcc and GND pads

Unit in mm 1mm = 0.0394 inches



Dynamic Engineers Inc.

Website: www.DynamicEngineers.com Email: Inquiry@DynamicEngineers.com

VCXO2520BM-LJ_CML-133

Low Jitter VCXO_Voltage Controlled Crystal Oscillator

Specifications

| Oscillator | 0 | O and Pittle in | Value | | | Unit | Note |
|--|-----------------------|------------------------|---------------------|------|---------------------|--------|------|
| Specification | Sym | Condition | Min. | Тур. | Max. | | |
| Operational Frequency | f ₀ | | 15 | | 2100 | MHz | |
| RF Output | | | | | | | |
| Output Waveform | | | | CML | | | |
| Output Level | | Output high | Vcc-0.085 | | Vcc | V | |
| | | Output low | Vcc-0.6 | | Vcc-0.32 | V | |
| Duty Cycle | | | 45 | | 55 | % | |
| Rise & Fall Time | | | | | 0.35 | ns | |
| Startup Time | | | | | 8 | ms | |
| Tri-State | | Enable | 0.7 V _{cc} | | | V | |
| (Input to Pin2) | | Disable | | | 0.3 V _{cc} | V | |
| Power Supply | | | | | | | |
| Voltage | V_{cc} | ±10% | | 1.8 | | V | |
| Supply Current | | V _{cc} =1.8V | | | 70 | mA | |
| Stand by Current | | V _{cc} =1.8V | | | 70 | mA | |
| Control Voltage | | | | | | | |
| Control Voltage | Vc | V _{cc} =1.8V | 0.18 | 0.9 | 1.62 | V | |
| Pulling Range | | | ±50 | | ±250 | ppm | |
| Linearity | | | | | ±10 | % | |
| Modulation Bandwidth | | | 5 | | 20 | KHz | |
| Vc Input Impedance | | | 5 | | | Mohm | |
| Frequency Stability | | | | | | | |
| Versus Temperature | | | | | ±50 | ppm | |
| Dhara Naisa | | 1KHz | | -107 | | | |
| Phase Noise At V _{cc} =3.3V, 805.664MHz Frequency | | 10KHz | | -117 | | dBc/Hz | |
| | | 100KHz | | -125 | | | |
| | | 1MHz | | -135 | | | |
| RMS Phase Jitter | | Integrated 12KHz-20MHz | 150 | | 300 | fs | |
| Period Jitter | | | | | 50 | ps | |
| Environmental Conditio | ns | | | | | | |
| Operating temperature ra | nge | -10°C to +60°C | | | | | |