

Dynamic Engineers Inc.

Website: www.DynamicEngineers.com
Email: lnquiry@DynamicEngineers.com

VCXO3225BM-LJ_CML-331

Low Jitter VCXO_Voltage Controlled Crystal Oscillator

Features and Benefits

Frequency range: 15-2100MHz

Output waveform: CML Supply voltage: 1.8V Current: 70mA Max.

Frequency stability vs. temperature: ±50PPM Operating temperature: -40°C to +85°C

Size: 3.2x2.5x1mm

Package type: Surface Mount



Typical Applications

Defense Systems
Mobile Radar Station
Gigabit Ethernet, SONET/SDH
Server & Storage, Data Center
SD/HD Video, FPGA Clock Generation

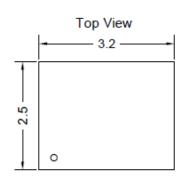
Description

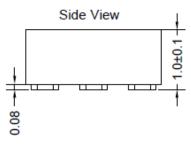
VCXO3225BM-LJ_CML-331 is the high frequency and low jitter differential VCXO. It can be widely used in digital circuits.

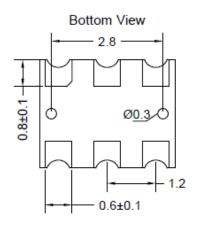
Mechanical Drawing & Pin Connections

Drawing No: MI

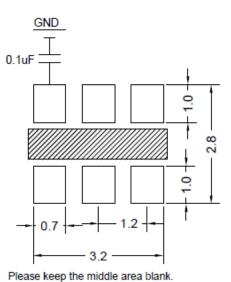
MD240085-1







| PIN | Function | | | | |
|-----|-----------------|--|--|--|--|
| #1 | Control Voltage | | | | |
| #2 | OE | | | | |
| #3 | GND | | | | |
| #4 | OUTPUT | | | | |
| #5 | OUTPUT_N | | | | |
| #6 | Supply Voltage | | | | |



Do not layout any lines in this space. To ensure optimal oscillator performance, place a by-pass capacitor of 0.1µF as close to the part as possible between Vcc and GND pads

1

Unit in mm 1mm = 0.0394 inches



Dynamic Engineers Inc.

Website: www.DynamicEngineers.com
Email: lnguiry@DynamicEngineers.com

VCXO3225BM-LJ_CML-331

Low Jitter VCXO_Voltage Controlled Crystal Oscillator

Specifications

| Oscillator | Sym | Condition | Value | | | Unit | Note |
|---|----------------|------------------------|---------------------|------|---------------------|--------|------|
| Specification | | | Min. | Тур. | Max. | | |
| Operational Frequency | f ₀ | | 15 | | 2100 | MHz | |
| RF Output | | | | | | | |
| Output Waveform | | | | CML | | | |
| Output Level | | Output high | Vcc-0.085 | | Vcc | V | |
| | | Output low | Vcc-0.6 | | Vcc-0.32 | V | |
| Duty Cycle | | | 45 | | 55 | % | |
| Rise & Fall Time | | | | | 0.35 | ns | |
| Startup Time | | | | | 8 | ms | |
| Tri-State | | Enable | 0.7 V _{cc} | | | V | |
| (Input to Pin2) | | Disable | | | 0.3 V _{cc} | V | |
| Power Supply | | | | | | | |
| Voltage | Vcc | ±10% | | 1.8 | | V | |
| Supply Current | | V _{cc} =1.8V | | | 70 | mA | |
| Stand by Current | | V _{cc} =1.8V | | | 70 | mA | |
| Control Voltage | | | | | | | |
| Control Voltage | | V _{cc} =1.8V | 0.18 | 0.9 | 1.62 | V | |
| Pulling Range | | | ±50 | | ±250 | ppm | |
| Linearity | | | | | ±10 | % | |
| Modulation Bandwidth | | | 5 | | 20 | KHz | |
| VC Input Impedance | | | 5 | | | Mohm | |
| Frequency Stability | | | | | | | |
| Versus Temperature | | | | | ±50 | ppm | |
| Phase Noise At V_{cc} =3.3 V , 805.664MHz Frequency | | 1KHz | | -107 | | dBc/Hz | |
| | | 10KHz | | -117 | | | |
| | | 100KHz | | -125 | | | |
| | | 1MHz | | -135 | | | |
| RMS Phase Jitter | | Integrated 12KHz-20MHz | 150 | | 300 | fs | |
| Period Jitter | | | | | 50 | ps | |
| Environmental Conditio | | | | | | | |
| Operating temperature ra | nge | -40°C to +85°C | | | | | |