

Dynamic Engineers Inc.

Website: www.DynamicEngineers.com
Email: lnquiry@DynamicEngineers.com

VCXO3225BM-LJ_LVDS-242

Low Jitter VCXO_Voltage Controlled Crystal Oscillator

Features and Benefits

Frequency range: 15-2100MHz Output waveform: LVDS Supply voltage: 2.5V Current: 80mA Max.

Frequency stability vs. temperature: ±100PPM

Operating temperature: -20°C to +70°C

Size: 3.2x2.5x1mm

Package type: Surface Mount



Typical Applications

Defense Systems
Mobile Radar Station
Gigabit Ethernet, SONET/SDH
Server & Storage, Data Center
SD/HD Video, FPGA Clock Generation

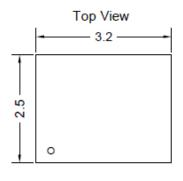
Description

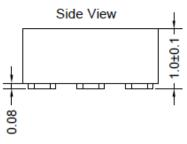
VCXO3225BM-LJ_LVDS-242 is the high frequency and low jitter differential VCXO. It can be widely used in digital circuits.

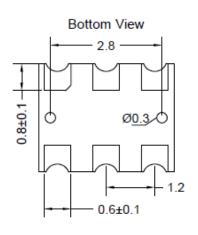
Mechanical Drawing & Pin Connections

Drawing No:

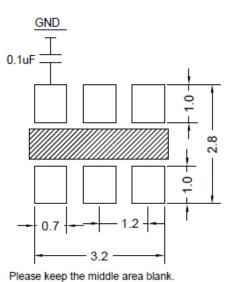
MD240085-1







PIN	Function				
#1	Control Voltage				
#2	OE				
#3	GND				
#4	OUTPUT				
#5	OUTPUT_N				
#6	Supply Voltage				



Do not layout any lines in this space. To ensure optimal oscillator performance, place a by-pass capacitor of $0.1\mu F$ as close to the part as possible between Vcc and GND pads

1

Unit in mm 1mm = 0.0394 inches



Dynamic Engineers Inc.

Website: www.DynamicEngineers.com
Email: lnquiry@DynamicEngineers.com

VCXO3225BM-LJ_LVDS-242

Low Jitter VCXO_Voltage Controlled Crystal Oscillator

Specifications

Oscillator Specification	Sym	Condition	Value			Unit	Note
			Min.	Тур.	Max.		
Operational Frequency	f ₀		15		2100	MHz	
RF Output							
Output Waveform				LVDS			
Output Level		Output high			1.6	V	
		Output low	0.9			V	
Duty Cycle			45		55	%	
Rise & Fall Time					0.35	ns	
Startup Time					8	ms	
Tri-State		Enable	0.7 V _{cc}			V	
(Input to Pin2)		Disable			0.3 V _{cc}	V	
Power Supply							
Voltage	Vcc	±10%		2.5		V	
Supply Current		V _{cc} =2.5V			80	mA	
Stand by Current		V _{cc} =2.5V			80	mA	
Control Voltage							
Control Voltage		V _{cc} =2.5V	0.25	1.25	2.25	V	
Pulling Range			±50		±250	ppm	
Linearity					±10	%	
Modulation Bandwidth			5		20	KHz	
VC Input Impedance			5			Mohm	
Frequency Stability							
Versus Temperature					±100	ppm	
Phase Noise		1KHz		-106			
At V _∞ =3.3V, 873.515MHz Frequency		10KHz		-115		dBc/Hz	
		100KHz		-123		ubc/HZ	
		1MHz		-133]	
RMS Phase Jitter		Integrated 12KHz-20MHz	150		300	fs	
Period Jitter					50	ps	
Environmental Conditio	ns						
Operating temperature ra	nge	-20°C to +70°C					