

Dynamic Engineers Inc.

Website: www.DynamicEngineers.com
Email: lnquiry@DynamicEngineers.com

VCXO3225BM-LJ_LVPECL-232

Low Jitter VCXO_Voltage Controlled Crystal Oscillator

Features and Benefits

Frequency range: 15-2100MHz Output waveform: LVPECL Supply voltage: 3.3V

Frequency stability vs. temperature: ±50PPM Operating temperature: -20°C to +70°C

Size: 3.2x2.5x1mm

Current: 110mA Max.

Package type: Surface Mount



Typical Applications

Defense Systems
Mobile Radar Station
Gigabit Ethernet, SONET/SDH
Server & Storage, Data Center
SD/HD Video, FPGA Clock Generation

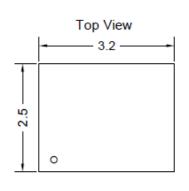
Description

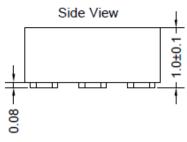
VCXO3225BM-LJ_LVPECL-232 is the high frequency and low jitter differential VCXO. It can be widely used in digital circuits.

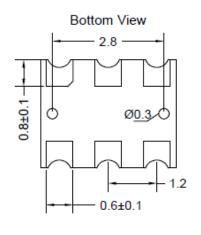
Mechanical Drawing & Pin Connections

Drawing No: N

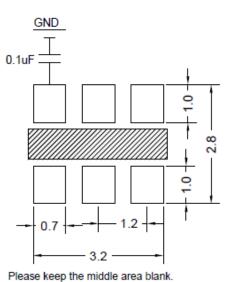
MD240085-1







PIN	Function				
#1	Control Voltage				
#2	OE				
#3	GND				
#4	OUTPUT				
#5	OUTPUT_N				
#6	Supply Voltage				



Do not layout any lines in this space. To ensure optimal oscillator performance, place a by-pass capacitor of 0.1µF as close to the part as possible between Vcc and GND pads

Unit in mm 1mm = 0.0394 inches



Dynamic Engineers Inc.

Website: www.DynamicEngineers.com
Email: lnguiry@DynamicEngineers.com

VCXO3225BM-LJ_LVPECL-232

Low Jitter VCXO_Voltage Controlled Crystal Oscillator

Specifications

Oscillator	Sym	Condition	Value			Unit	Note
Specification			Min.	Тур.	Max.		
Operational Frequency	f ₀		15		2100	MHz	
RF Output							
Output Waveform				LVPECL			
Output Level		Output high	Vcc-1.165		Vcc-0.8	V	
		Output low	Vcc-2.0		Vcc-1.55	V	
Duty Cycle			45		55	%	
Rise & Fall Time					0.35	ns	
Startup Time					8	ms	
Tri-State		Enable	0.7 V _{cc}			V	
(Input to Pin2)		Disable			0.3 V _{cc}	V	
Power Supply							
Voltage	Vcc	±10%		3.3		V	
Supply Current		V _{cc} =3.3V			110	mA	
Stand by Current		V _{cc} =3.3V			110	mA	
Control Voltage							
Control Voltage		V _{cc} =3.3V	0.3	1.65	3	V	
Pulling Range			±50		±250	ppm	
Linearity					±10	%	
Modulation Bandwidth			5		20	KHz	
VC Input Impedance			5			Mohm	
Frequency Stability							
Versus Temperature					±50	ppm	
Phase Noise At V_{cc} =3.3 V , 873.515MHz Frequency		1KHz		-106		dBc/Hz	
		10KHz		-115			
		100KHz		-123			
		1MHz		-133			
RMS Phase Jitter		Integrated 12KHz-20MHz	150		300	fs	
Period Jitter					50	ps	
Environmental Conditio	ns						
Operating temperature ra	nge	-20°C to +70°C					